Parameter Efficient Fine-Tuning NLP: Fall 2023

Anoop Sarkar

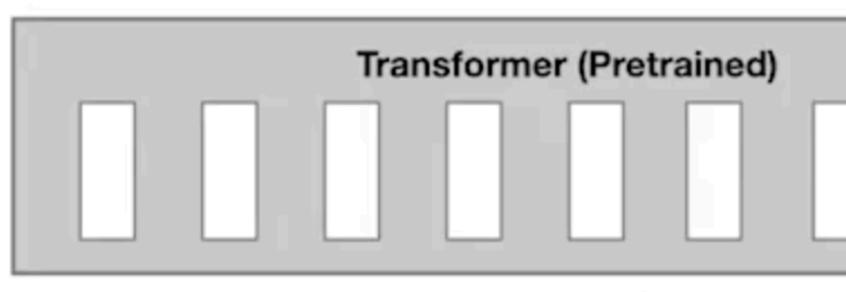
Prefix Tuning

https://aclanthology.org/2021.acl-long.353

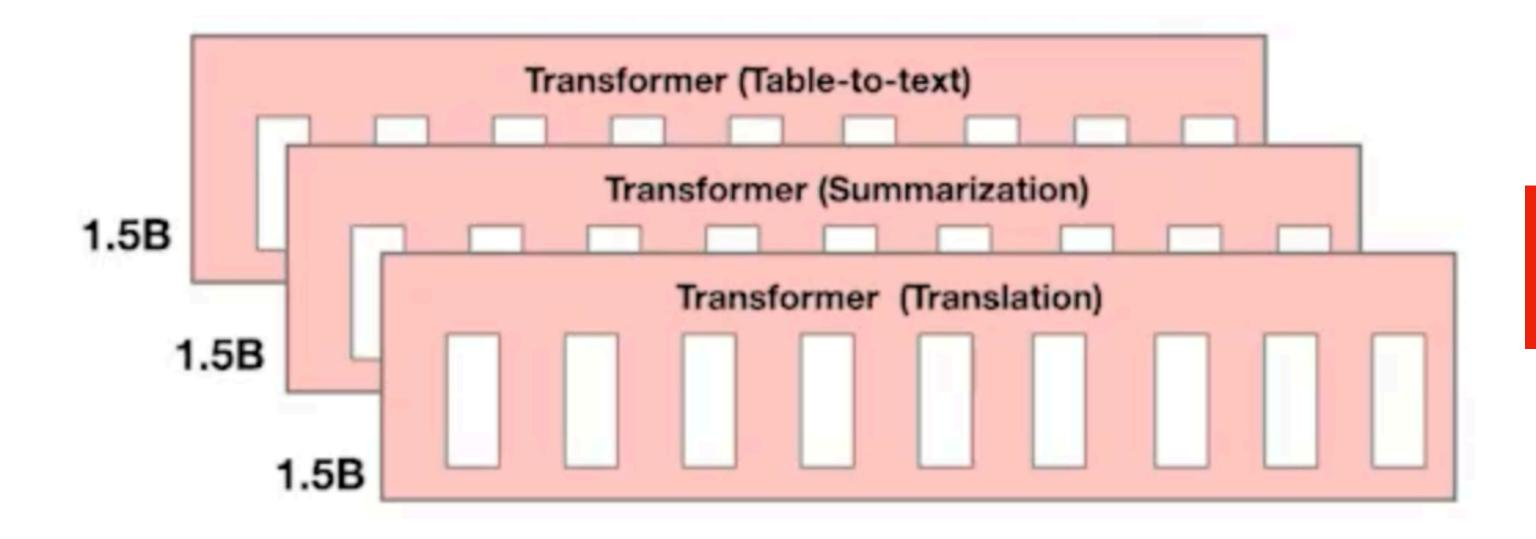
Li and Liang, ACL 2021


Why not just use fine-tuning






1.5B parameters







Tasks

...

Table-to-Text Summarization Translation Dialog Generation

Each task requires a full model copy

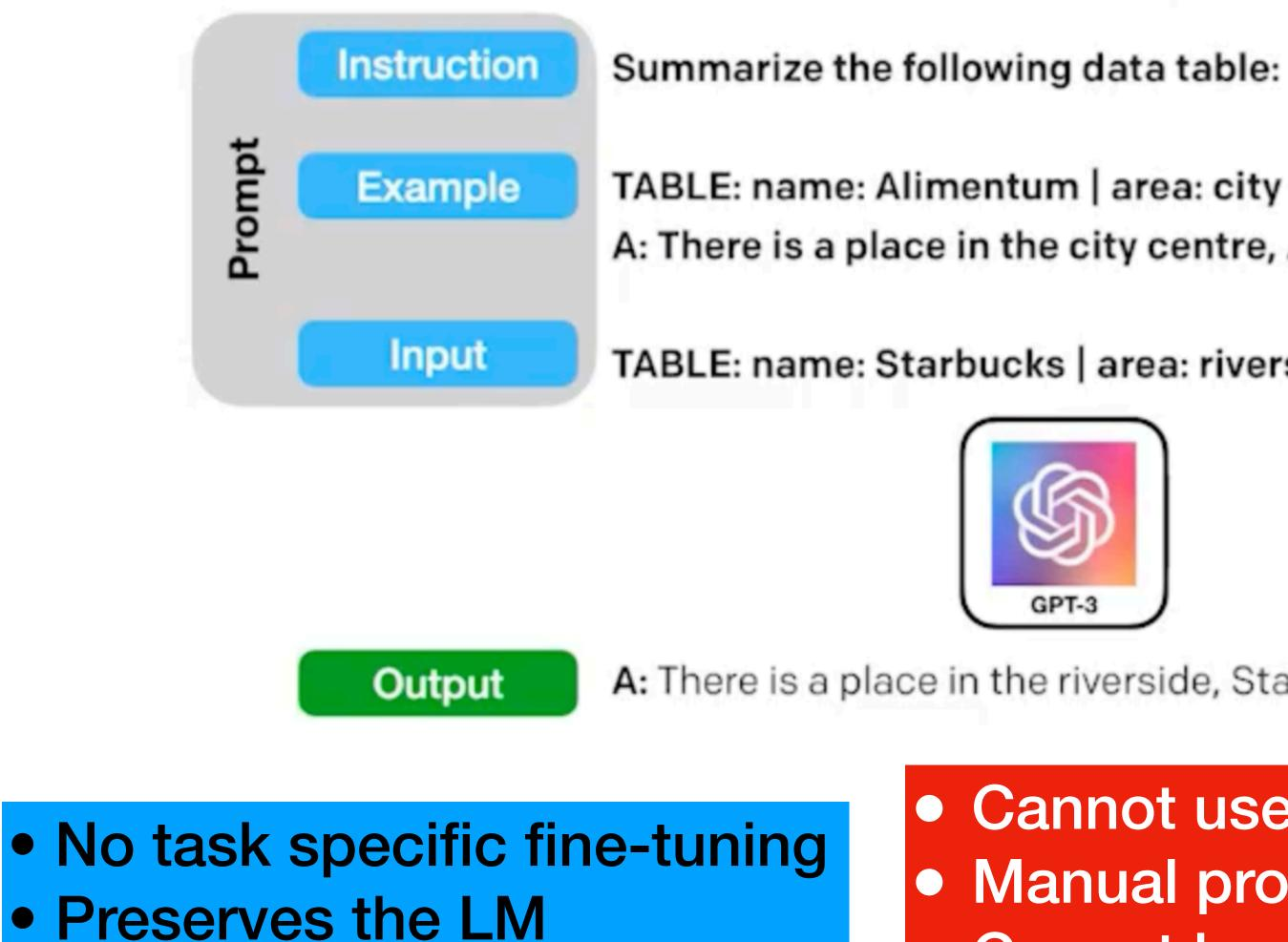


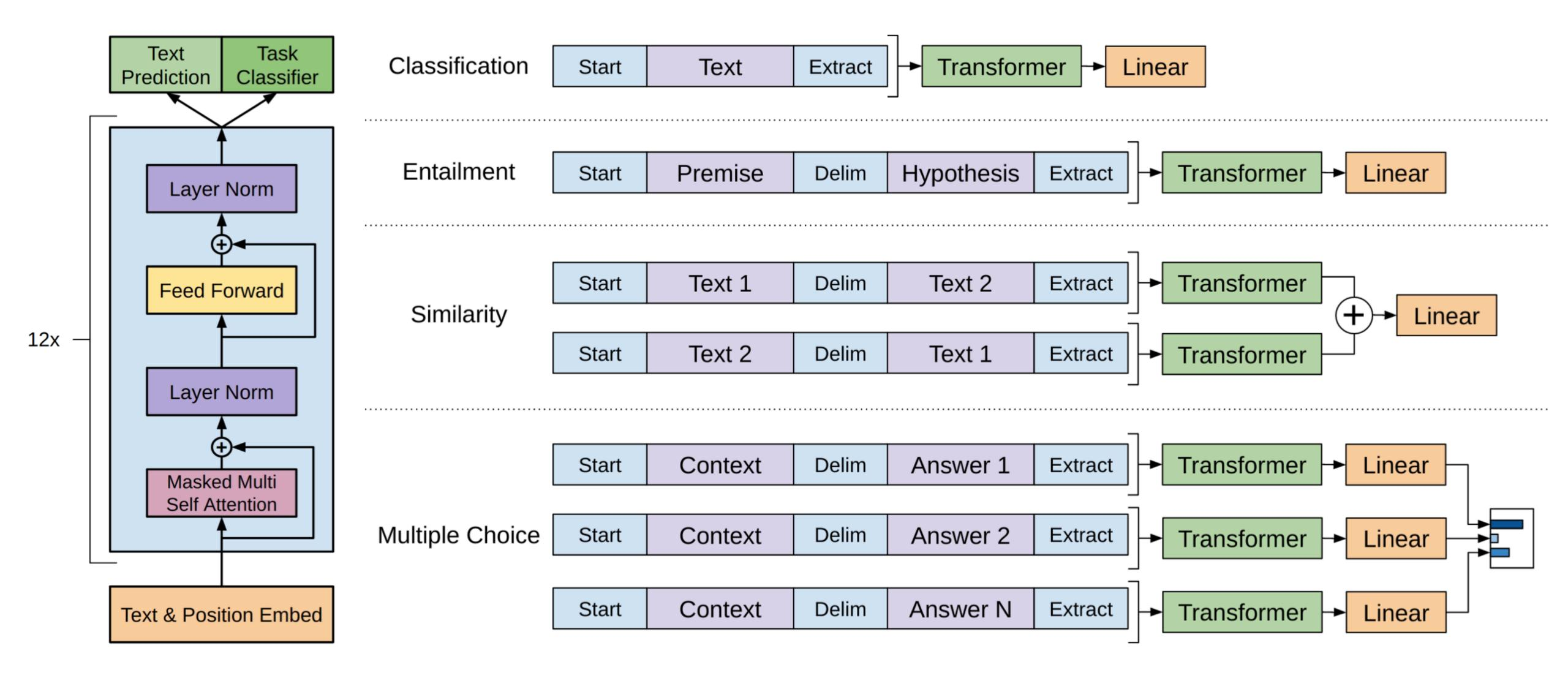
TABLE: name: Alimentum | area: city centre | family friendly: no A: There is a place in the city centre, Alimentum, that is not family-friendly.

TABLE: name: Starbucks | area: riverside | customer rating: 5 star

A: There is a place in the riverside, Starbucks, that has a 5-star customer rating.

Cannot use large training set Manual prompts can be suboptimal Cannot be used with smaller LMs like GPT-2





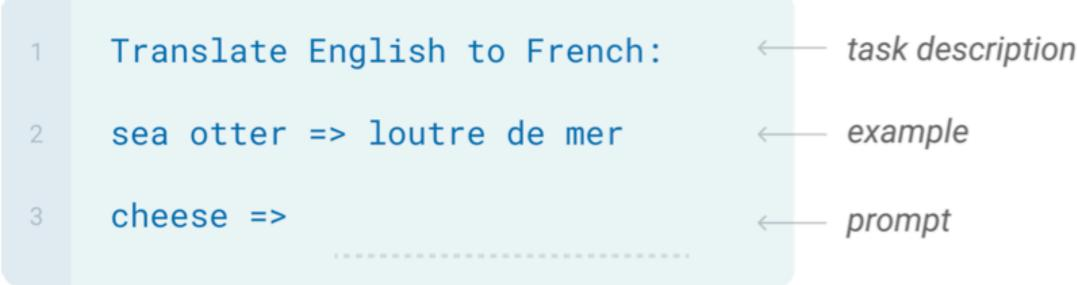
Zero-shot

The model predicts the answer given only a natural language description of the task. No gradient updates are performed.

1	Translate English to French:	← task description
2	cheese =>	← prompt

One-shot

In addition to the task description, the model sees a single example of the task. No gradient updates are performed.



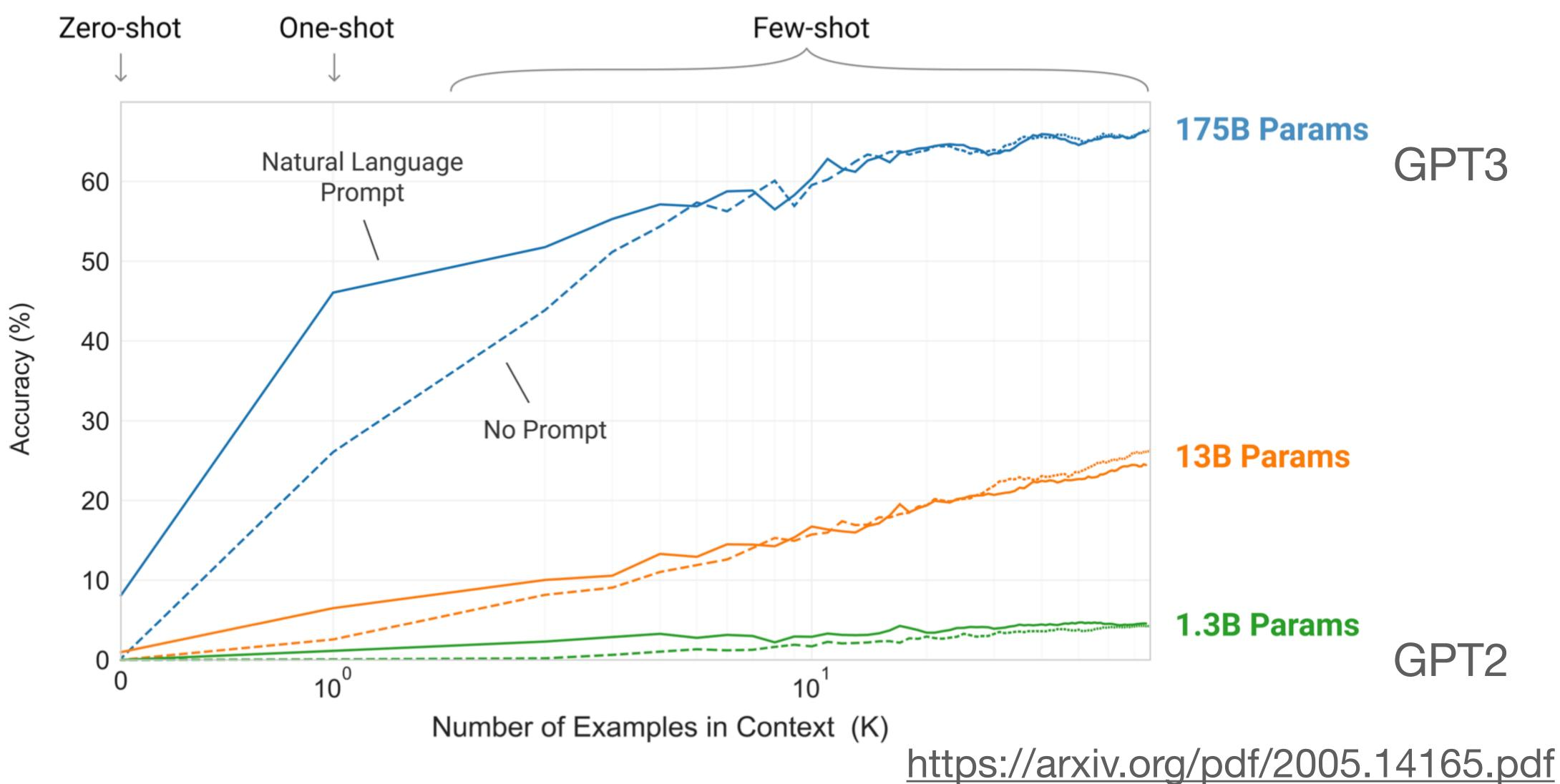
https://arxiv.org/pdf/2005.14165.pdf

Few-shot

In addition to the task description, the model sees a few examples of the task. No gradient updates are performed.

```
task description
Translate English to French:
sea otter => loutre de mer
                                       examples
peppermint => menthe poivrée
plush girafe => girafe peluche
cheese =>
                                       prompt
```









Prompt tuning: enabling smaller LMs iPet: better prompts for each task improves accuracy for small LMs

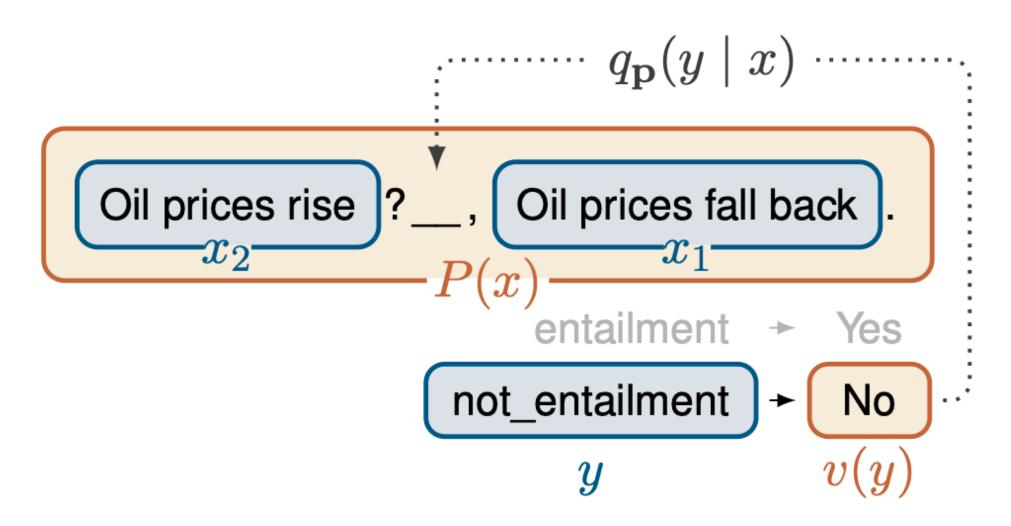


Figure 2: Application of a PVP $\mathbf{p} = (P, v)$ for recognizing textual entailment: An input $x = (x_1, x_2)$ is converted into a cloze question P(x); $q_{\mathbf{p}}(y \mid x)$ for each y is derived from the probability of v(y) being a plausible choice for the masked position.

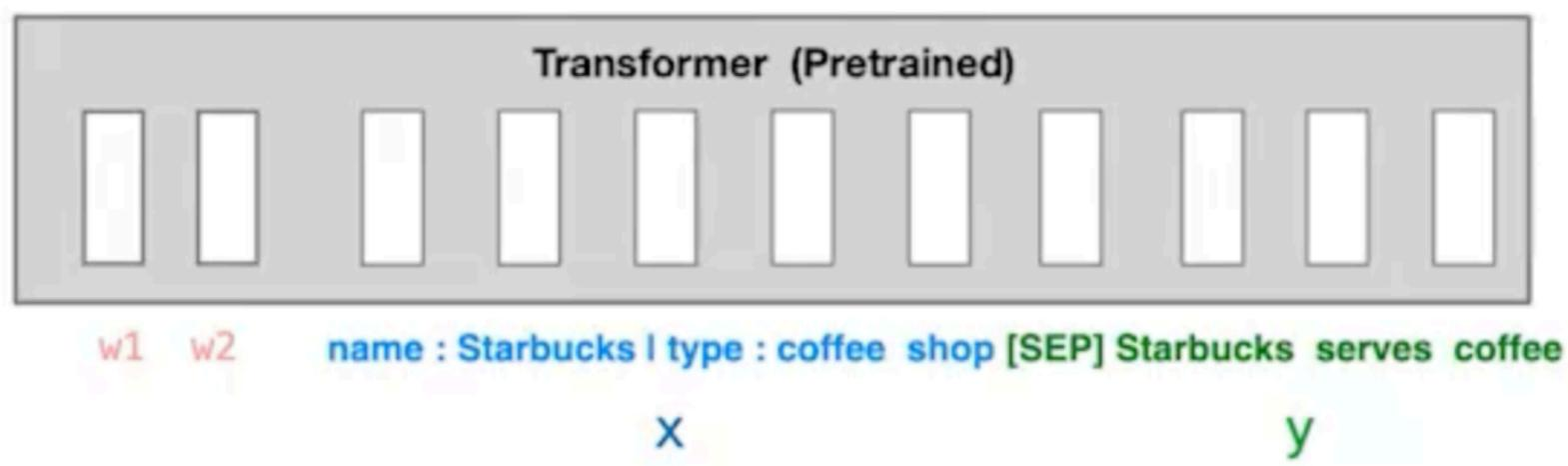
	GPT-3	175,000	71.8	prompt
st	Ρет	223	74.0	prompt FT
test	iРет	223	75.4	prompt FT
	SotA	11,000	<i>89.3</i>	full FT

https://arxiv.org/pdf/2009.07118.pdf



Prefix Tuning Intuition

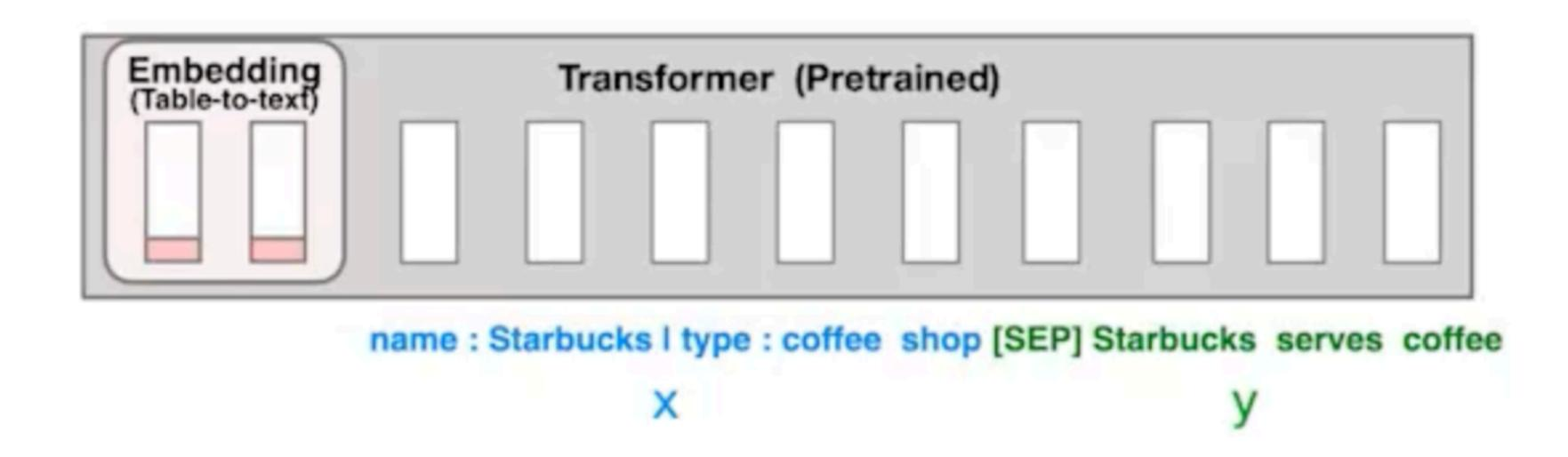
- Optimize finding actual words
- Involves discrete optimization which is challenging and not expressive



Learn a good instruction that can steer the LM to produce the right output

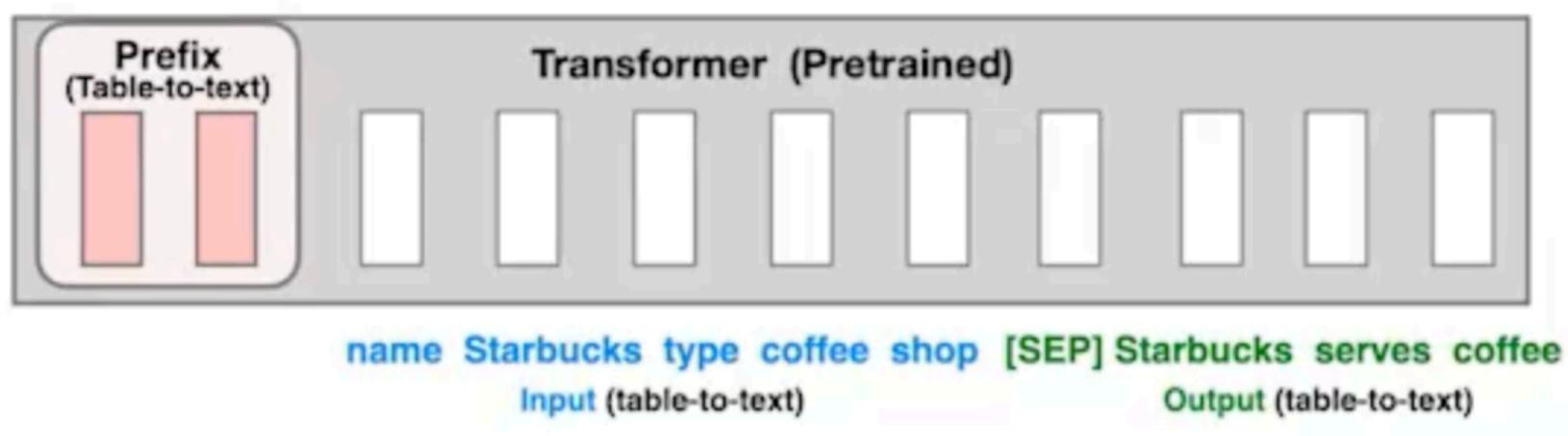
Prefix Tuning Intuition

- Optimize the instruction as continuous word embeddings
- More expressive
- Limits the scope of the prompt to a input embeddings



Prefix Tuning Intuition

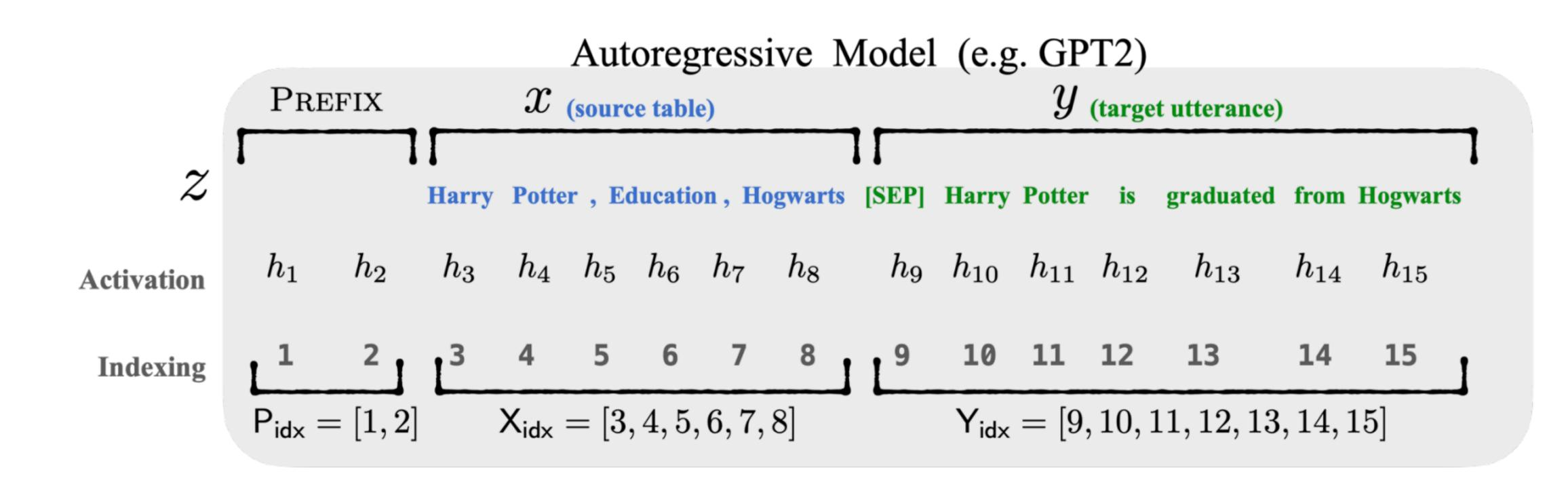
- Very expressive



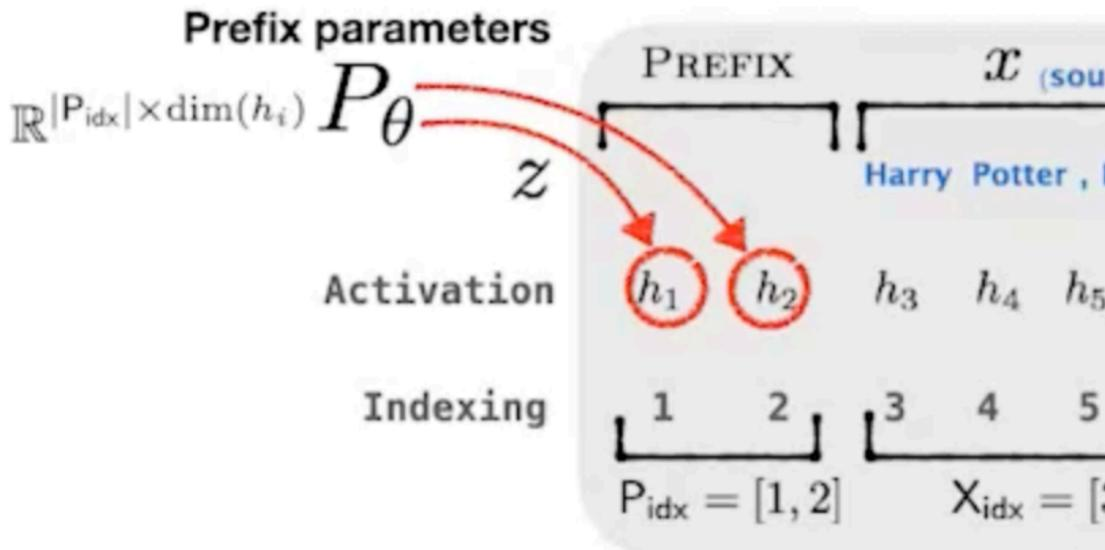
Optimize the instruction as prefix activation for all layers in the instruction

• All the layers of the prefix can be tuned to create the most expressive prompt

Prefix Tuning Autoregressive Modelling



Prefix Tuning

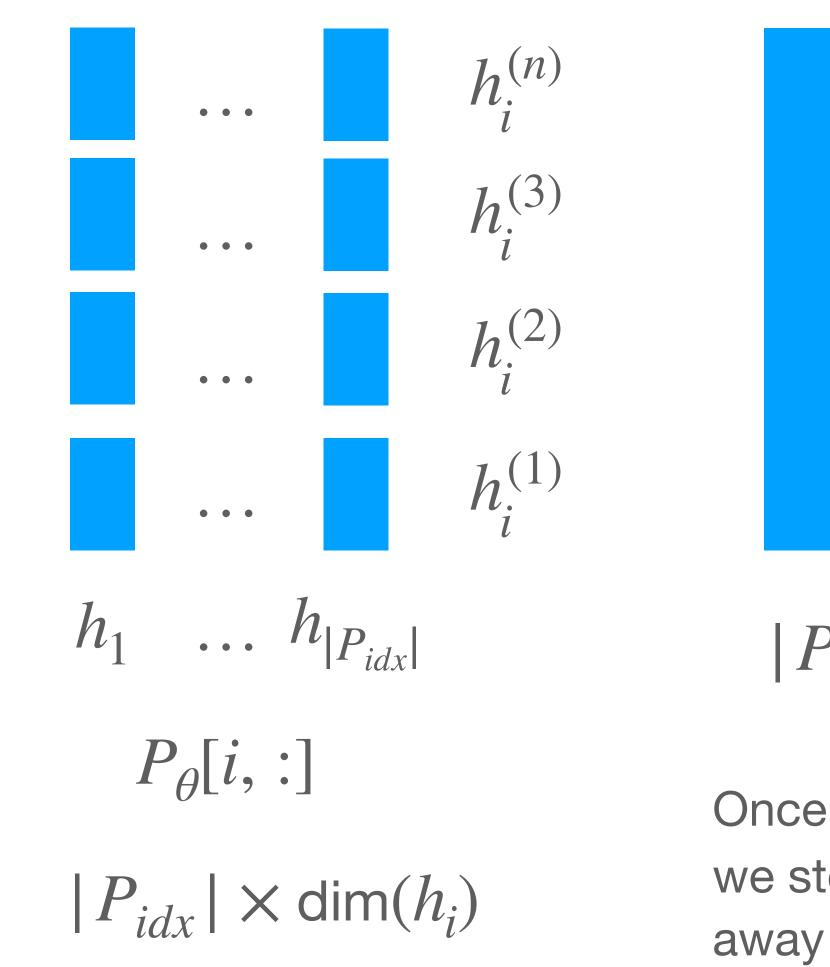


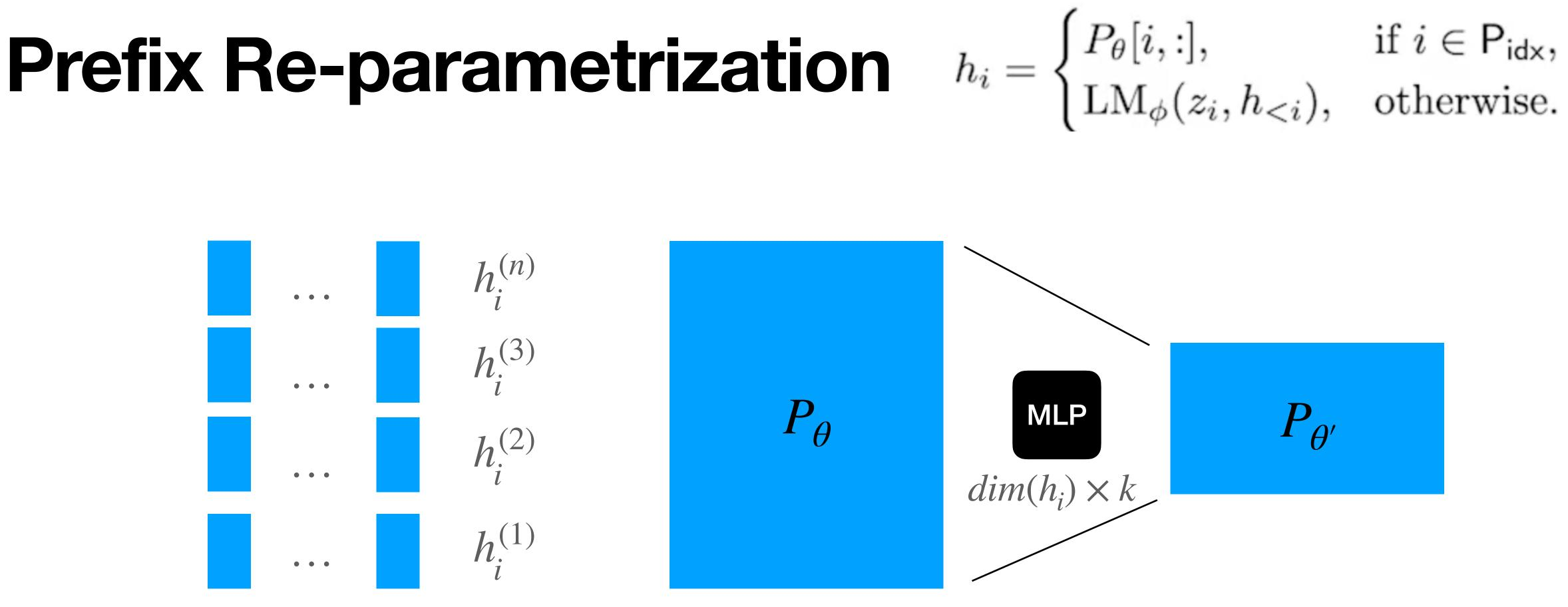
$$\max_{\theta} \log p_{\phi,\theta}(y \mid x) = \sum_{i \in \mathsf{Y}_{\mathsf{idx}}} \log p_{\phi,\theta}(z_i \mid h_{< i}) \qquad \begin{array}{l} \text{freeze LM parameters } \phi \\ \text{update prefix parameters } \theta \end{array}$$

$$h_{i} = \begin{cases} P_{\theta}[i,:], & \text{if } i \in \mathsf{P}_{\mathsf{idx}}, \\ \mathrm{LM}_{\phi}(z_{i}, h_{< i}), & \text{otherwise.} \end{cases}$$

urce table)					$y_{(target utterance)}$						
E	ducati	on ,	Hogwa	urts [SEP]	Harry	Potter	graduated	from	Hogwarts	
5	h_6	h_7	h_8	1	h_9	h_{10}	h_{11}	h_{12}	h_{13}	h_{14}	
5	6	7	8	11	9	10	11	12	13	14	1







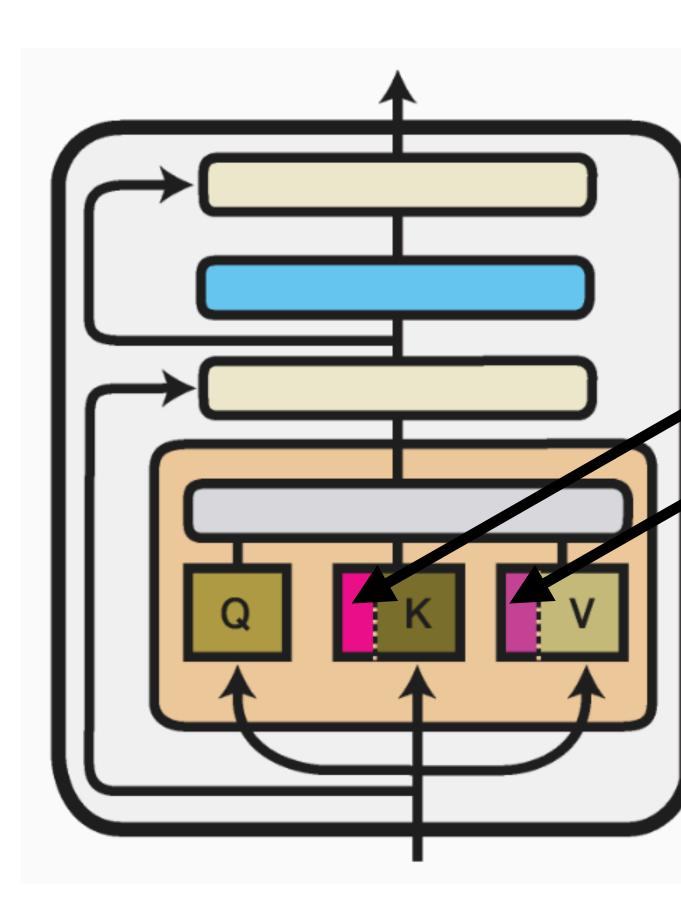
 $|P_{idx}| \times \dim(h_i)$

 $|P_{idx}| \times k$

Once training is complete we store only P_{θ} (throw away the MLP)

k is 512 for table-to-text and 800 for summarization

Effect of Prefix Tuning



https://docs.adapterhub.ml/methods.html#prefix-tuning

Self-Attention over the added virtual prefix tokens



Prefix Tuning Vs. Finetuning

Source	name : The Eagle type : c rating : average area : riv
Prefix (50)	The Eagle is a cheap Chin
Prefix (100)	The Eagle is a cheap coffe
	has average customer ration
Prefix (200)	The Eagle is a cheap Chi
	Burger King. It has average
Prefix (500)	The Eagle is a coffee shop
	area near Burger King. I
	friendly.
FT (50)	The Eagle coffee shop is 1
FT (100)	The Eagle is a cheap coffe
	a low customer rating and
FT (200)	The Eagle is a cheap Chi
	located near Burger King
FT (500)	The Eagle is a cheap Chin
	located in the riverside are

* The number in the parenthesis refers to the training size.

coffee shop | food : Chinese | price : cheap | customer verside | family friendly : no | near : Burger King

nese coffee shop located near Burger King. See shop located in the riverside near Burger King. It ngs.

inese coffee shop located in the riverside area near ge customer ratings.

that serves Chinese food. It is located in the riverside It has an average customer rating and is not family

located in the riverside area near Burger King. ee shop near Burger King in the riverside area. It has it is not family friendly.

inese coffee shop with a low customer rating. It is in the riverside area.

nese coffee shop with average customer ratings. It is ea near Burger King.

Prefix Tuning Extrapolation to unseen categories

Trained on 9 categories

Astronaut, University, Monument, Building, ComicsCharacter, Food, Airport, SportsTeam, City, and WrittenWork



Test on 5 unseen categories

Athlete, Artist, MeanOfTransportation, CelestialBody, Politician [103_Colmore_Row | architect | John_Madin]
 x: [John_Madin | birthPlace | Birmingham]
 [Birmingham | leaderName | Andrew_Mitchell]

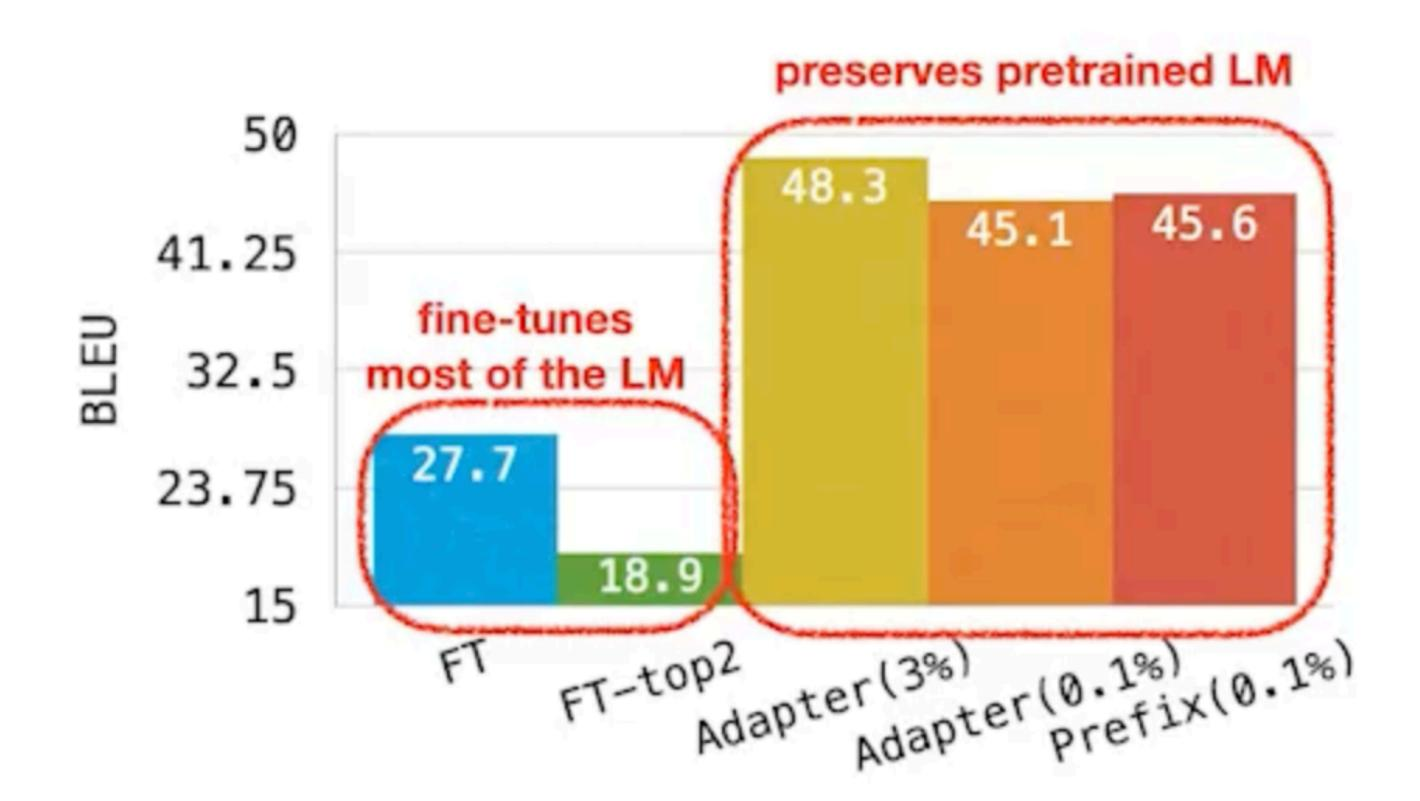
y: Andrew Mitchell as a key leader) and became an architect, designing 103 Colmore Row.

[Albennie_Jones | genre | Rhythm_and_blues]
 x: [Albennie_Jones | birthPlace | Errata,_Mississippi]
 [Rhythm_and_blues | derivative | Disco]

Albennie Jones, born in Errata, Mississippi, is a performer of rhythm and blues, of which disco is a derivative.

y:

Prefix Tuning Extrapolation to unseen categories

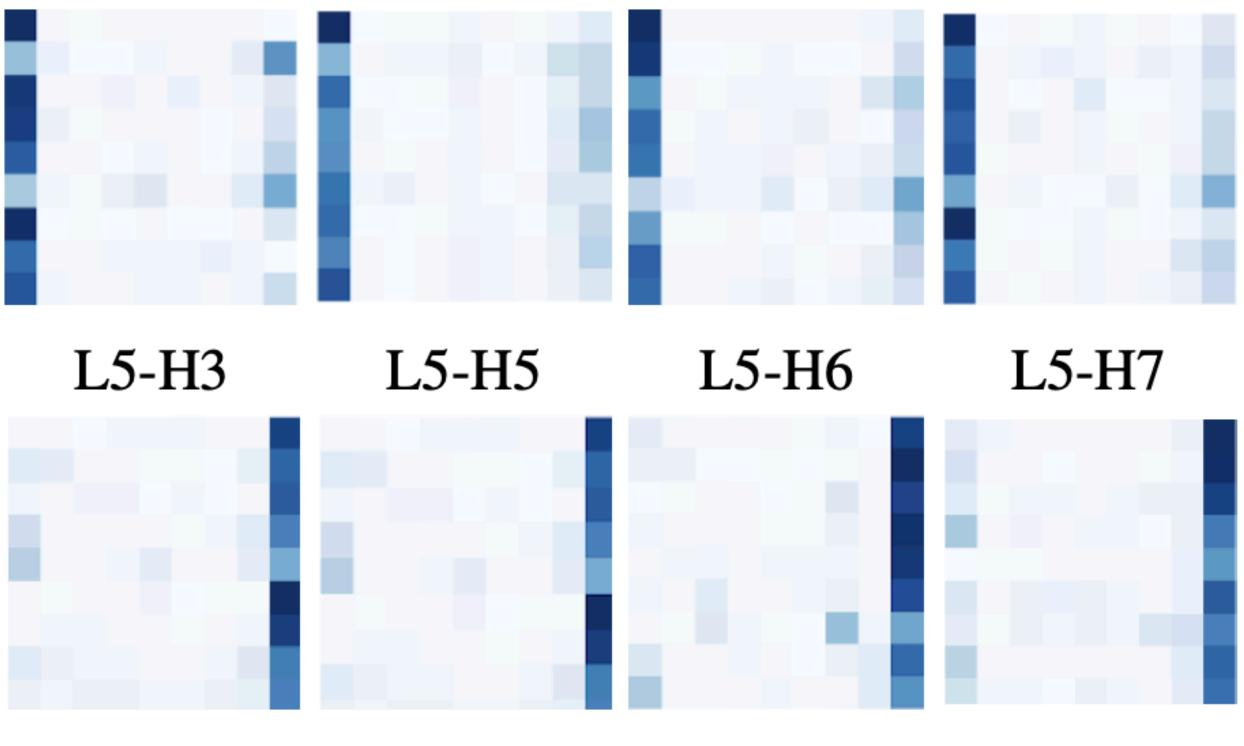


Parameter-Efficient Tuning with Special Token Adaptation

Xiaocong Yang[†], James Y. Huang[‡], Wenxuan Zhou[‡] and Muhao Chen[‡] [†]Tsinghua University; [‡]University of Southern California yangxc.18@sem.tsinghua.edu.cn; {huangjam, zhouwenx, muhaoche}@usc.edu

https://aclanthology.org/2023.eacl-main.60.pdf

aka PaSTA

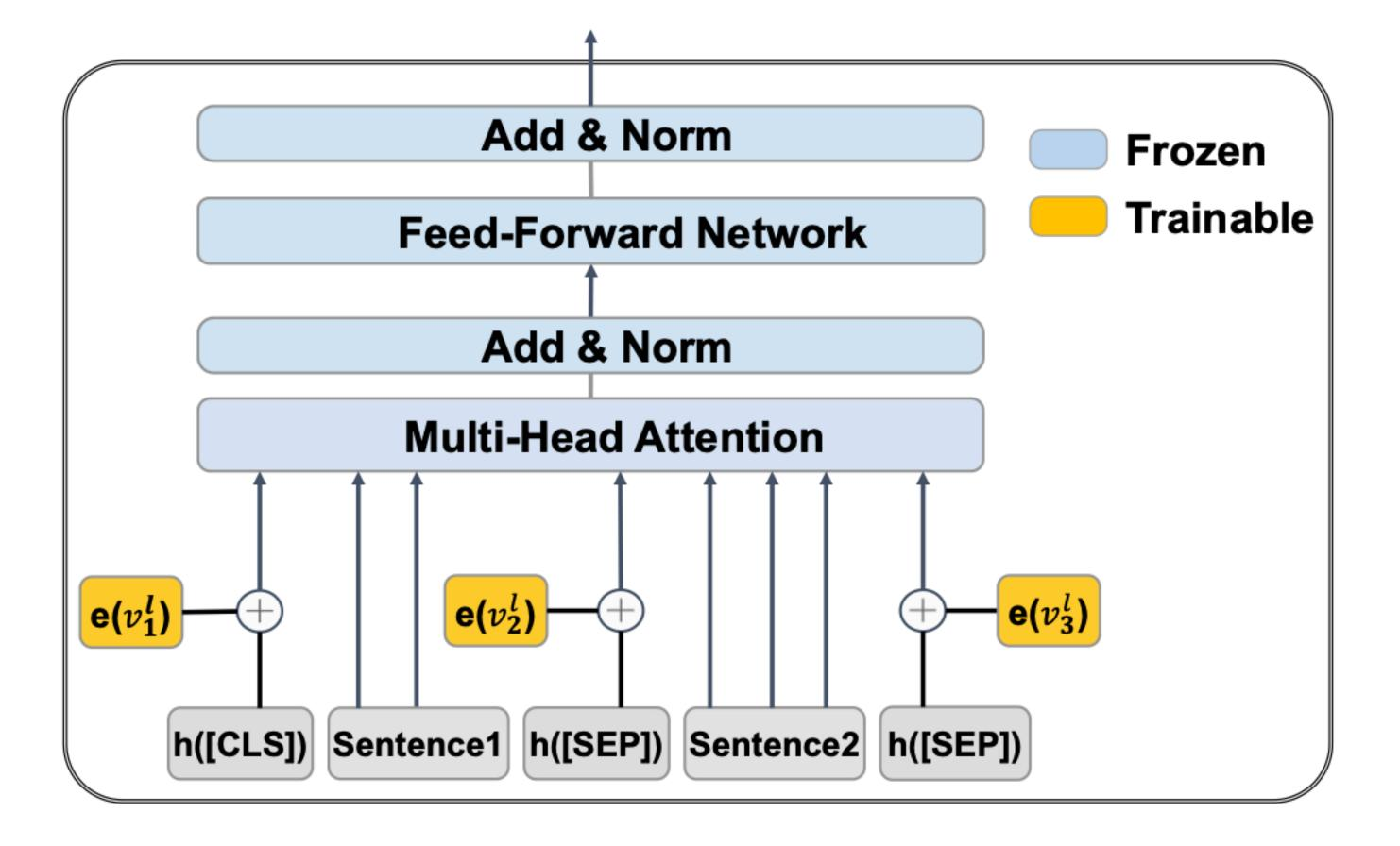


L20-H3 L20-H5

https://aclanthology.org/2023.eacl-main.60.pdf

L20-H15 L20-H8

Figure 1: Examples of vertical attention heads in the 5th and 20-th layer of BERT-large with a random sample from CoLA (Warstadt et al., 2019) as input. Heads in the first row and second row assign most of maximal attention weights to [CLS] and [SEP] respectively.



https://aclanthology.org/2023.eacl-main.60.pdf

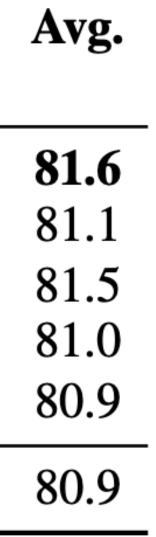
Figure 2: Architecture of PASTA layer in Transformer. Skip-connections in Transformers are not shown for brevity. At layer l we add a trainable vector $\mathbf{e}(\mathbf{v}_p^l) \in \mathbb{R}^d$ to the hidden representation of the p-th special token in the input sequence, and freeze the weights of the PLM.

Results on GLUE with BERT-large

	%Param	RTE acc.	CoLA mcc.	STS-B Spearman	MRPC F1	SST-2 acc.	QNLI acc.	MNLI(m/mm) acc.	QQP F1
Full Finetuning*	100%	70.1	60.5	86.5	89.3	94.9	92.7	86.7/85.9	72.1
Adapter**	3.6%	71.5	59.5	86.9	89.5	94.0	90.7	84.9/85.1	71.8
Diff-Prune [†]	0.5%	70.6	61.1	86.0	89.7	94.1	93.3	86.4/86.0	71.1
P-tuning v2	0.29%	70.1	60.1	86.8	88.0	94.6	92.3	85.3/84.9	70.6
BitFit [‡]	0.08%	72.0	59.7	85.5	88.9	94.2	92.0	84.5/84.8	70.5
PASTA	0.015%-0.022%	70.8	62.3	86.6	87.9	94.4	92.8	83.4/83.4	68.6

https://aclanthology.org/2023.eacl-main.60.pdf





Ablation study on GLUE and CoNLL-2003

CoLA RTE MRPC STS-B CoNLL2003

PASTA	65.4	76.2	89.7	90.8	94.0
- w/o [CLS]	58.8	72.6	91.4	90.2	93.7
-w/o [SEP]	64.5	71.1	91.9	90.3	93.7
- shared vector	64.7	74.7	92.1	90.0	93.9
- classifier only	36.5	54.2	81.5	64.9	77.4

on GLUE and CoNLL2003 development sets.

https://aclanthology.org/2023.eacl-main.60.pdf

Table 4: Performance of ablation study with BERT-large





Adapters

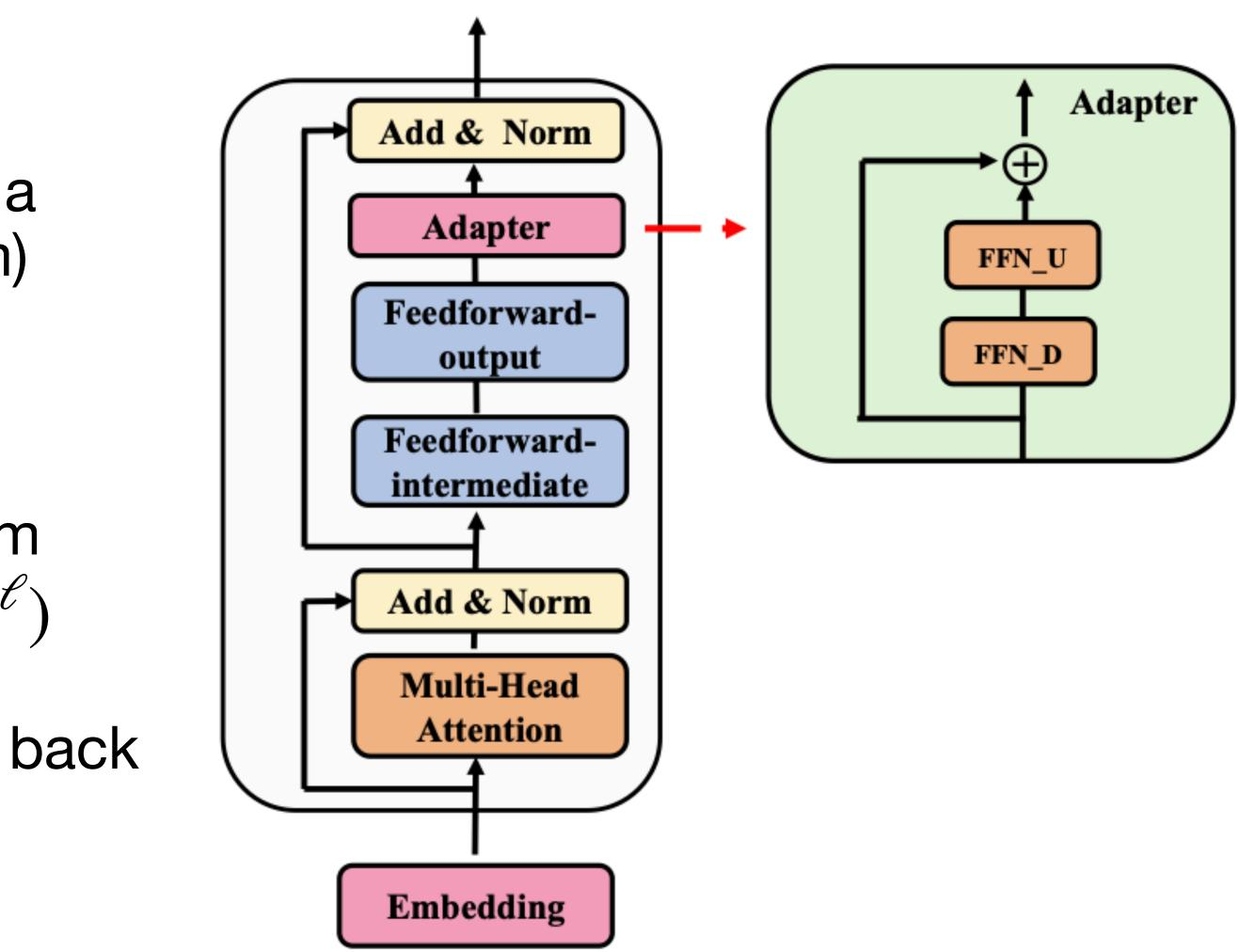
Bottleneck Adapters

• Given a hidden layer h^{ℓ} for layer ℓ in a Transformer layer (before Add & Norm)

•
$$h^{\ell} \leftarrow h^{\ell} + f(h^{\ell} \cdot W_{\text{down}}) \cdot W_{\text{up}}$$

- W_{down} lowers the dimensionality from $\dim(h^{\ell})$ down to k where $k << \dim(h^{\ell})$
- W_{up} raises the dimensionality from k back up to dim (h^{ℓ})
- f is a non-linear function (GeLU)
- $h^{\ell+1} = \operatorname{Add}+\operatorname{LN}(h^{\ell})$

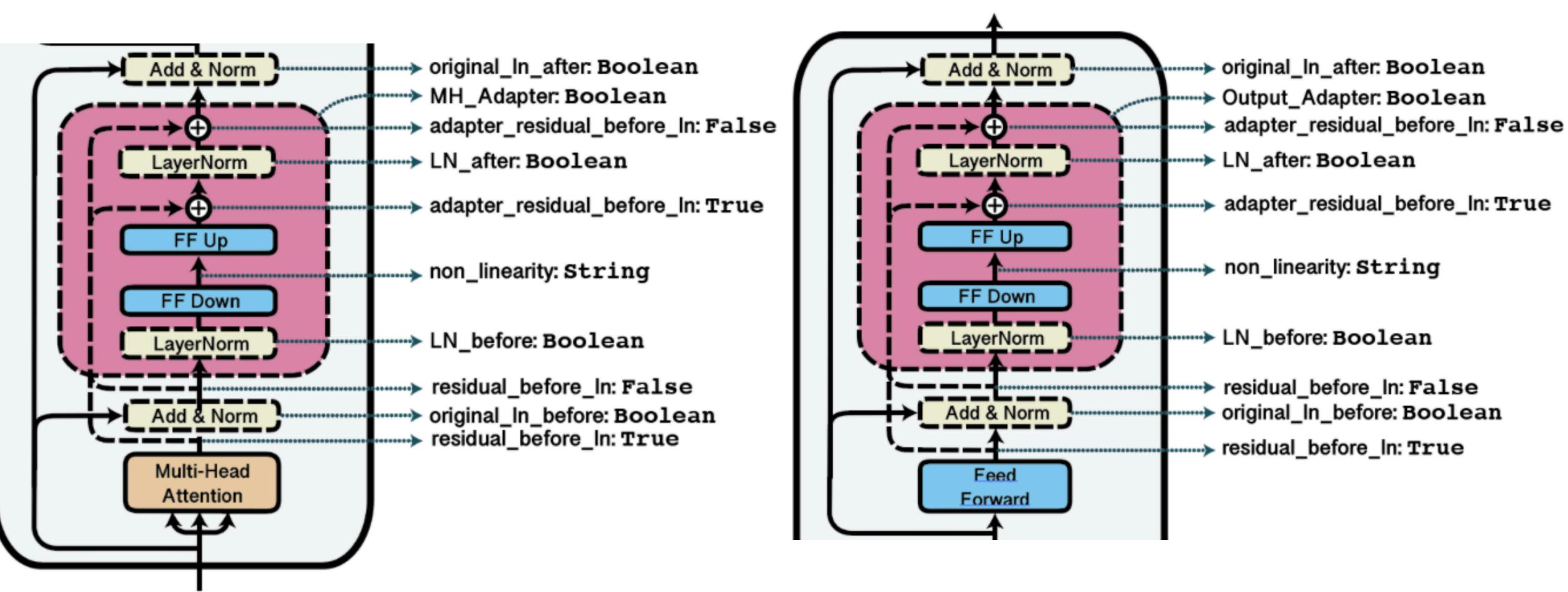
Also see: https://www.cs.huji.ac.il/labs/learning/Papers/allerton.pdf





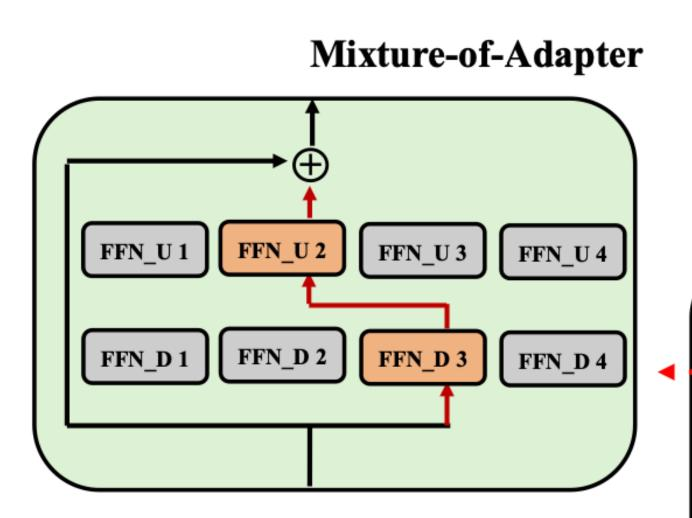


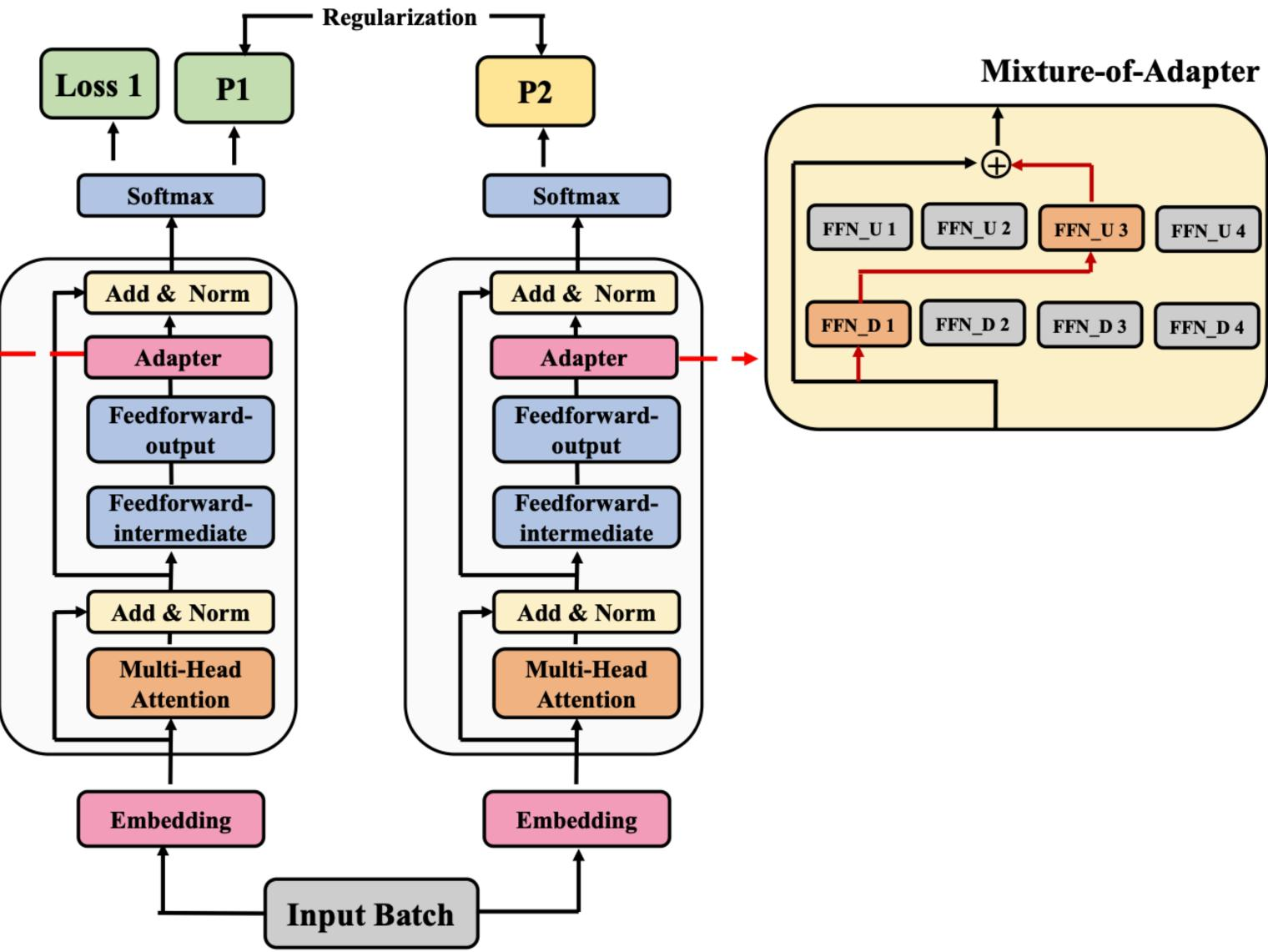
Bottleneck Adapters



https://docs.adapterhub.ml/

Mixture of Adapters





Mixture of Adapters Regularization loss

to k and for projecting up to dim (h^{ℓ})

•
$$A_{\ell} = \{ W_{\text{down}}^{\ell,j}, W_{\text{down}}^{\ell,k} \}$$
 and $B_{\ell} =$

- where $j, k \in [0, M 1]$
- $h^{\ell} \leftarrow h^{\ell} + f(h^{\ell} \cdot W^{\ell,i}_{\text{down}}) \cdot W^{\ell,j}_{\text{up}}$
- Pick *i*, *j* at random
- Pick *i*, *j* twice for each input batch.

• For each layer ℓ use M different feed-forward networks for projecting down

 $= \{ W_{up}^{\ell,j}, W_{up}^{\ell,k} \}$

Mixture of Adapters Regularization loss

Fine tuning loss: $\mathscr{L} = -\sum_{i=1}^{C} \delta(x, \hat{x}) \log \operatorname{softmax}((z^{\mathscr{A}}(x)))$ c=1

- where δ is 1 if the two arguments are equal
- \hat{x} is the right answer for input x
- $z^{\mathscr{A}}(x)$ are the logits for the fine-tuning output softmax activation (using adapter \mathscr{A}

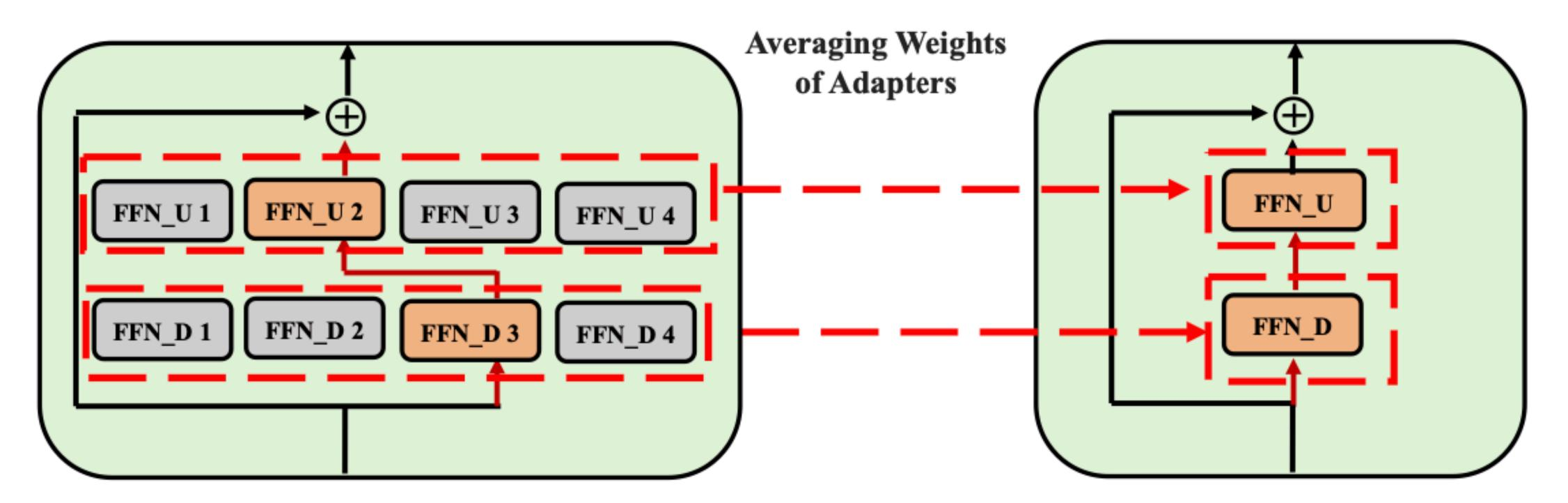
Mixture of Adapters Regularization loss

- Let $\mathscr{A} = \{A_{\ell=1}^L\}$ and $\mathscr{B} = \{B_{\ell=1}^L\}$ be the adapter modules.
- Pick *i*, *j* twice for each input batch.
- Let $D(\mathcal{X}, \mathcal{Y}) = \mathsf{KL}(z^{\mathcal{X}}(x) || z^{\mathcal{Y}}(x))$ where *x* is the input to the LLM with frozen parameters; only \mathcal{X}, \mathcal{Y} are trained against fine-tuning prediction loss.
- Add following consistency loss to fine-tuning a LLM

•
$$\mathscr{L} \leftarrow \mathscr{L} + \frac{1}{2}(D(\mathscr{A}, \mathscr{B}) + D(\mathscr{A}))$$

 $(\mathfrak{G}, \mathfrak{A}))$

Mixture of Adapters

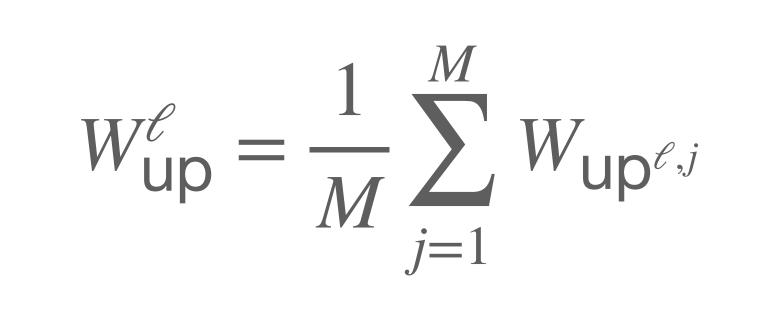


Training Stage

$$W_{\text{down}}^{\ell} = \frac{1}{M} \sum_{j=1}^{M} W_{\text{down}^{\ell,j}}$$

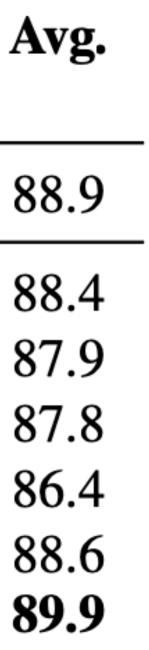
https://arxiv.org/abs/2205.12410

Inference Stage



Results on GLUE with ROBERTa-large

Model	#Param.	MNLI Acc	QNLI Acc	SST2 Acc	QQP Acc	MRPC Acc	CoLA Mcc	RTE Acc	STS-B Pearson	A
Full Fine-tuning [†]	355.0M	90.2	94.7	96.4	92.2	90.9	68.0	86.6	92.4	8
Pfeiffer Adapter [†]	3.0M	90.2	94.8	96.1	91.9	90.2	68.3	83.8	92.1	8
Pfeiffer Adapter [†]	0.8M	90.5	94.8	96.6	91.7	89.7	67.8	80.1	91.9	8
Houlsby Adapter [†]	6.0M	89.9	94.7	96.2	92.1	88.7	66.5	83.4	91.0	8
Houlsby Adapter [†]	0.8M	90.3	94.7	96.3	91.5	87.7	66.3	72.9	91.5	8
LoRA [†]	0.8M	90.6	94.8	96.2	91.6	90.2	68.2	85.2	92.3	8
AdaMix Adapter	0.8M	90.9	95.4	97.1	92.3	91.9	70.2	89.2	92.4	8



Results on GLUE with BERT-base

Model

Full Fine-tuning

Houlsby Adapter **BitFit**^{\$} Prefix-tuning[†] LoRA[†] UNIPELT (AP)¹ UNIPELT (APL AdaMix Adapter

	#Param.	Avg.
5	110M	82.7
\mathbf{r}^{\dagger}	0.9M	83.0
	0.1M	82.3
	0.2M	82.1
	0.3M	82.2
†	1.1M	83.1
.) [†]	1.4M	83.5
•	0.9M	84.5

Results on E2E with GPT2-medium

Model	#Param.	BLEU	NIST	MET	ROUGE-L	CIDEr
Full Fine-tuning [†]	354.92M	68.2	8.62	46.2	71.0	2.47
Lin AdapterL [†]	0.37M	66.3	8.41	45.0	69.8	2.40
Lin Adapter [†]	11.09M	68.9	8.71	46.1	71.3	2.47
Houlsby Adapter [†]	11. 09M	67.3	8.50	46.0	70.7	2.44
$\mathrm{FT}^{Top2^\dagger}$	25.19M	68.1	8.59	46.0	70.8	2.41
PreLayer [†]	0.35M	69.7	8.81	46.1	71.4	2.49
LoRA [†]	0.35M	70.4	8.85	46.8	71.8	2.53
LoRA (repr.)	0.35M	69.8	8.77	46.6	71.8	2.52
AdaMix Adapter	0.42M	69.8	8.75	46.8	71.9	2.52
AdaMix LoRA	0.35M	71.0	8.89	46.8	72.2	2.54

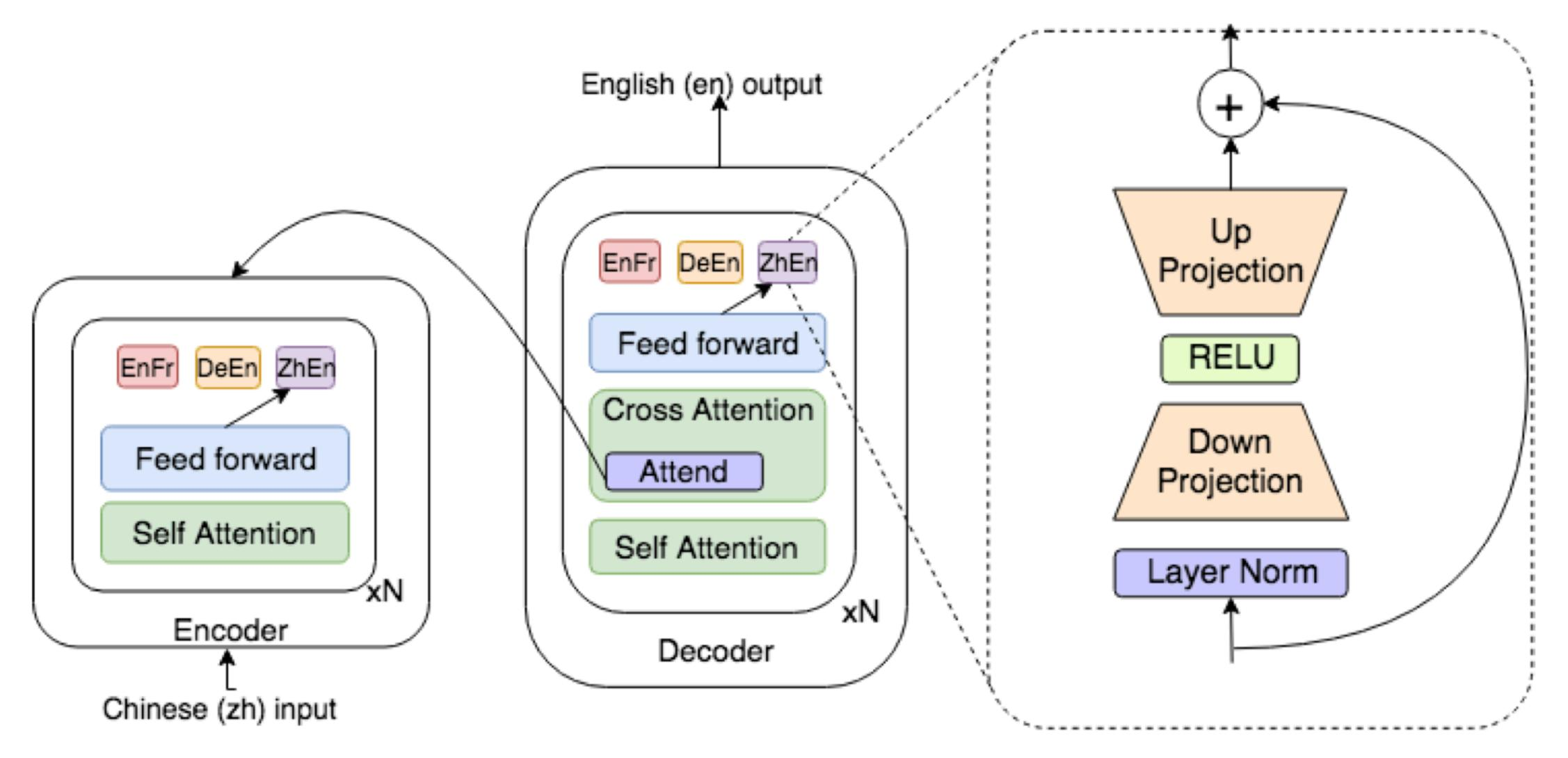


Simple, Scalable Adaptation for Neural Machine Translation

Orhan Firat Ankur Bapna Naveen Arivazhagan Google AI {ankurbpn,navari,orhanf}@google.com

https://arxiv.org/abs/1909.08478





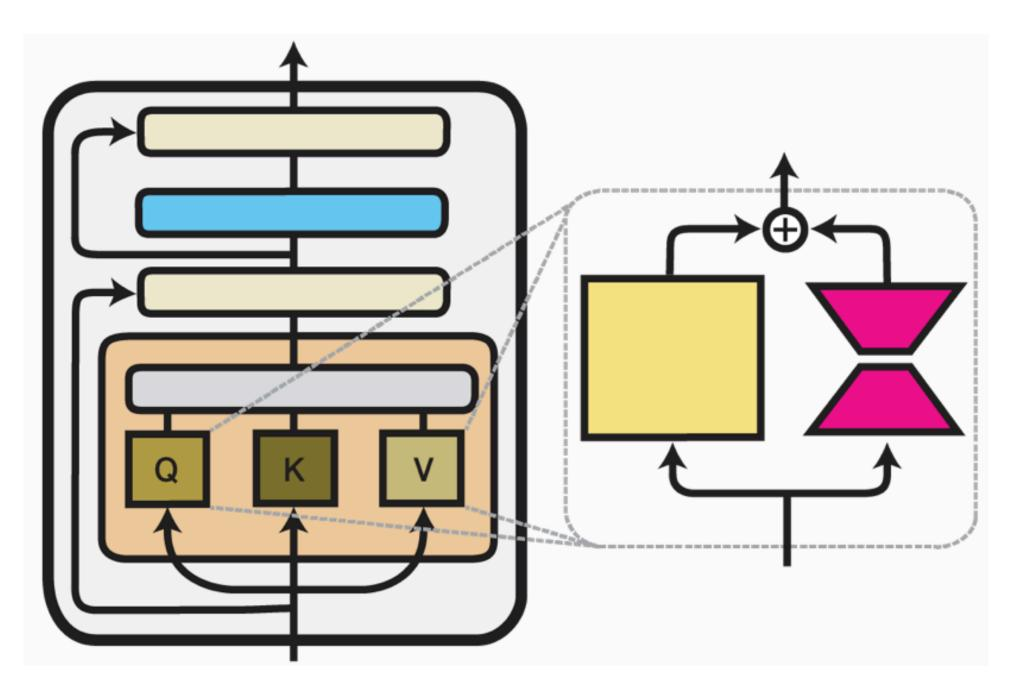
LORA: LOW-RANK ADAPTATION OF LARGE LAN-GUAGE MODELS

Edward Hu^{*} Yelong Shen^{*} Phillip Wallis Shean Wang Lu Wang Weizhu Chen Yuanzhi Li Microsoft Corporation {edwardhu, yeshe, phwallis, zeyuana, yuanzhil, swang, luw, wzchen}@microsoft.com yuanzhil@andrew.cmu.edu (Version 2)

Zeyuan Allen-Zhu

LoRA

- Can be applied to any Transformer-based Large Language Model
- But specifically designed for autoregressive and causal LMs like GPTx
- Just like other Transformer adapters, LoRA adds a small set of parameters for fine-tuning and keeps the original parameters frozen
- This can help a lot when LLM parameter sizes are as large as 175 billion.



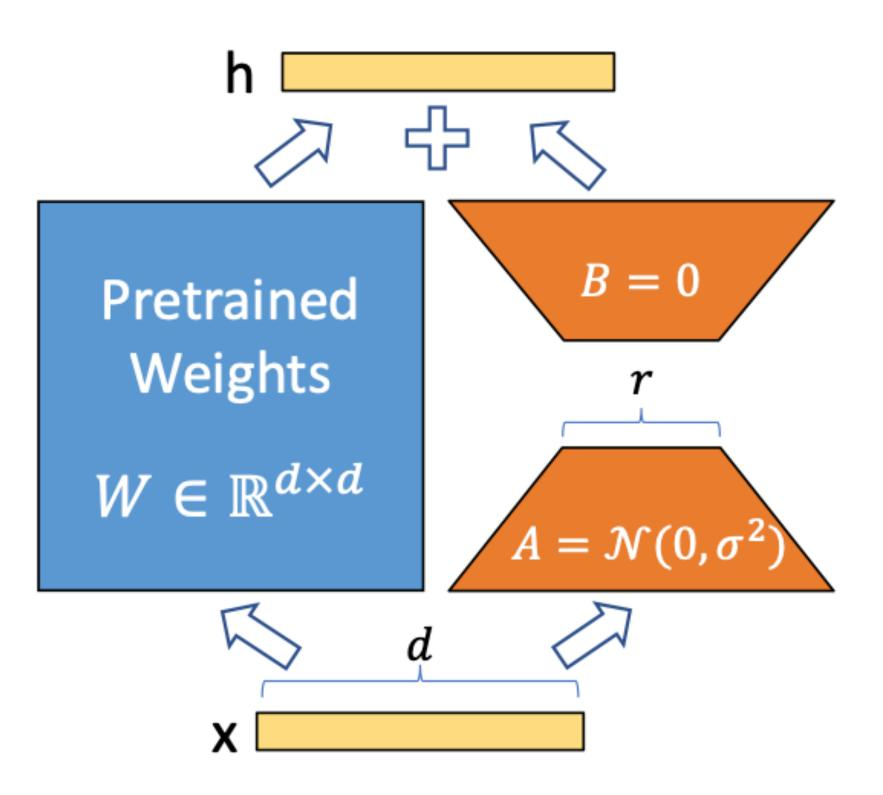
LORA

- Only use adapters in the attention matrices: Q, K, V
- Each matrix is called W_p here, p for pre-trained
- Adapter methods modify W_p to be $W_p + BA$ where $B \in \mathbb{R}^{d \times r}, A \in \mathbb{R}^{r \times k}$
- Rank $r \ll \min(d, k)$
- Let BA be zero at start of training
- training)

• Scale the parameters after backpropagation by — where α is a hyperparameter set to a constant value depending on r (set to the first r in

LORA

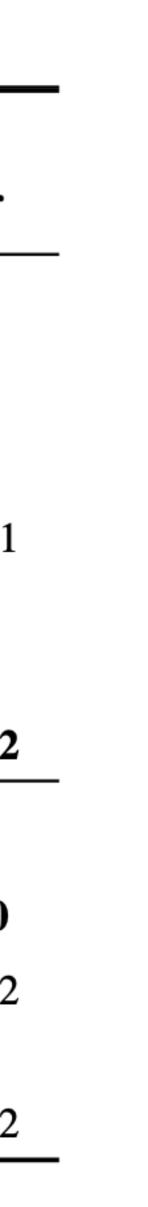
- Initialize B to zeroes
- Initialize A using random Gaussian initialization



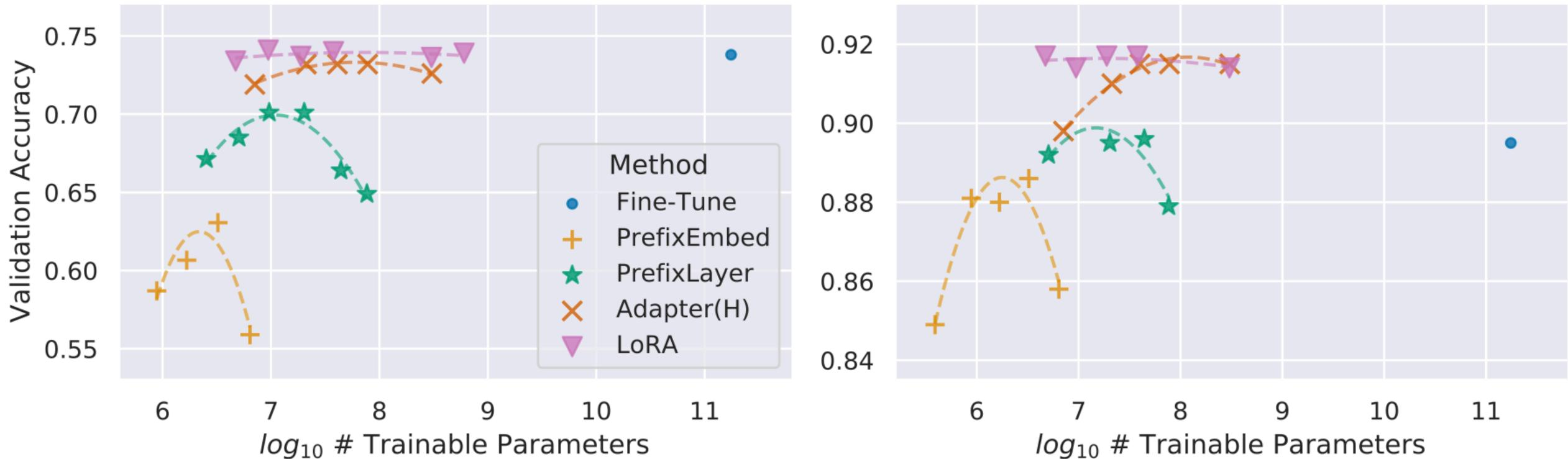
Initialize to zeroes

Initialize to values from random Gaussian

Model & Method	# Trainable		E2]	E NLG Ch	allenge	
	Parameters	BLEU	NIST	MET	ROUGE-L	CIDEr
GPT-2 M (FT)*	354.92M	68.2	8.62	46.2	71.0	2.47
GPT-2 M (Adapter ^L)*	0.37M	66.3	8.41	45.0	69.8	2.40
GPT-2 M (Adapter ^L)*	11.09M	68.9	8.71	46.1	71.3	2.47
GPT-2 M (Adapter ^H)	11.09M	$67.3_{\pm.6}$	$8.50_{\pm.07}$	$46.0_{\pm.2}$	$70.7_{\pm.2}$	$2.44_{\pm.01}$
GPT-2 M (FT ^{Top2})*	25.19M	68.1	8.59	46.0	70.8	2.41
GPT-2 M (PreLayer)*	0.35M	69.7	8.81	46.1	71.4	2.49
GPT-2 M (LoRA)	0.35M	70.4 ±.1	$8.85_{\pm .02}$	$\textbf{46.8}_{\pm.2}$	71.8 $_{\pm.1}$	$\textbf{2.53}_{\pm.02}$
GPT-2 L (FT)*	774.03M	68.5	8.78	46.0	69.9	2.45
GPT-2 L (Adapter ^L)	0.88M	$69.1_{\pm.1}$	$8.68_{\pm.03}$	$46.3_{\pm.0}$	$71.4_{\pm .2}$	$\textbf{2.49}_{\pm.0}$
GPT-2 L (Adapter ^L)	23.00M	$68.9_{\pm.3}$	$8.70_{\pm.04}$	$46.1_{\pm.1}$	$71.3_{\pm .2}$	$2.45_{\pm.02}$
GPT-2 L (PreLayer)*	0.77M	70.3	8.85	46.2	71.7	2.47
GPT-2 L (LoRA)	0.77M	70.4 ±.1	$\textbf{8.89}_{\pm.02}$	$\textbf{46.8}_{\pm.2}$	72.0 $_{\pm.2}$	$2.47_{\pm.02}$







*log*₁₀ # Trainable Parameters

GPT-3 175B validation accuracy vs. number of trainable parameters

MultiNLI-matched